

WhisperWatt[™] 25

Prime Rating: 20 kW (25 kVA) Standby Rating: 22 kW (27.5 kVA) 60 Hertz

Standard Features

- Heavy duty, 4-cycle, diesel engine provides maximum reliability.
- Brushless alternator reduces service and maintenance requirements and meets temperature rise standards for Class F insulation systems.
- Open delta alternator design provides virtually unlimited excitation for maximum motor starting capability.
- Automatic voltage regulator (AVR) provides precise regulation.
- Full load acceptance of standby nameplate rating in one step (NFPA 110, para 5-13.2.6).
- Sound attenuated, weather resistant, steel housing provides operation at 63 dB(A) at 23 feet. Fully lockable enclosure allows safe unattended operation.
- Internal fuel tank with direct reading fuel gauges.
- Seven-stage powder coat paint provides durability and weather protection.
- Fuel/water separator removes condensation from fuel for extended engine life. Panel mounted alarm light included.

- Complete engine analog instrumentation includes DC ammeter, oil pressure gauge, water temp. gauge, fuel level gauge, tachometer/hour meter, preheat indicator, emergency shutdown monitors, and keyed start switch.
- Complete generator analog instrumentation includes voltage regulator control, ammeter phase selector switch, voltmeter phase selector switch, AC voltmeter, AC ammeter, frequency meter, panel light, and circuit breaker.
- Automatic safety shutdown system monitors the engine oil pressure and water temperature. Warning lights indicate abnormal conditions.
- Complete power panel. Fully covered; three-phase terminals and single phase receptacles allow fast and convenient hookup for most applications including temporary power boxes, tools and lighting equipment. All are NEMA standard.
- Simultaneous single and three phase power.
- Voltage selector switch allows easy to change voltages as your applications require.
- **EPA emissions certified** Interim Tier 4 emissions compliant.



Specifications

Generator Specifications		
Design	Revolving field, Self-ventilated Drip-proof, Single bearing	
No. of Poles	4-pole	
Excitation	Brushless with AVR	
Standby Output	22 KW (27.5 KVA)	
Prime Output	20 KW (25 KVA)	
Generator RPM	1800	
Voltage — 3Ø	208, 220, 240, 416, 440, 480V Switchable	
Voltage — 1Ø	120, 127, 139, 240, 254, 277V Switchable	
Armature Connection	Star with neutral / Zig Zag	
Voltage Regulation (No load to full load)	±0.5%	
Power Factor	0.8	
Frequency	60 Hz	
Frequency Regulation: No Load to Full Load	3-5% under varying loads from no load to 100% rated Load	
Frequency Regulation: Steady State	0.5% of mean value for constant loads from no load to full load	
Insulation	Class F	
Sound Level dB(A) Full load at 23 feet	63	

Cooling System		
Fan Load	0.4 hp (0.3 kW)	
Coolant Capacity (with radiator)	1.74 gallons (6.6 liters)	
Coolant Flow Rate (per minute)	15.6 gallons (59 liters)	
Heat Rejection to Coolant (per minute)	862 Btu (0.91 MJ)	
Heat Rejection to Room (per minute)	209 Btu (0.22 MJ)	
Maximum Coolant Friction Head	3.1 psi (21.6 kPa)	
Maximum Coolant Static Head	21 feet (6.4 meters)	
Ambient Temperature Rating	104°F (40°C)	

Air	
Combustion Air	56 cfm (1.6 m ³ /min)
Maximum Air Cleaner Restriction	24.9 in. H ₂ O (6.2 kPa)
Alternator Cooling Air	388 cfm (11.0 m³/min)
Radiator Cooling Air	1271 cfm (36.0 m ³ /min)

Exhaust System	
Gas Flow (full load)	152 cfm (4.3 m ³ /min)
Gas Temperature	1004°F (540°C)
Maximum Back Pressure	28.0 in.H ₂ O (7.0 kPa)

Amperage	
Rated Voltage	Maximum Amps
1Ø 120 Volt	55.6 Amps (4 wire)
1Ø 240 Volt	27.8 Amps (4 wire)
3Ø 240 Volt	60 Amps
3Ø 480 Volt	30 Amps
Main Line Circuit Breaker Rating	60 Amps
Over Current Releay Trip Set Point	30 Amps

Warranty*

Isuzu Engine

12 months from date of purchase with unlimited hours or 24 months from date of purchase with 2000 hours (whichever occurs first).

Generator

 $24 \mbox{ months}$ from date of purchase or 2000 hours (whichever occurs first).

Trailer

12 months excluding normal wear items.

 $^{\ast}\text{Refer}$ to the express written, one-year limited warranty sheet for additional information.

Generator is not intended for use in enclosed areas or where free flow of air is restricted. Backfeed to a utility system can cause electrocution and/or property damage. Do not connect to any building's electrical system except through an approved device.

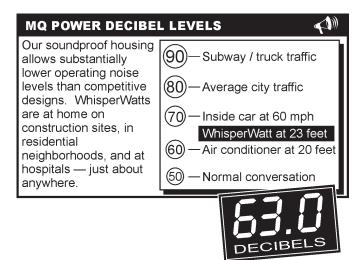
Specifications are subject to change without notice.

Engine Specifications		
Make / Model	Isuzu / BV-4LE2	
Emissions	EPA Interim Tier 4 Certified	
Starting System	Electric	
Design	4-cycle, Water cooled, Direct injection	
Displacement	133.0 in ³ (2179 cc)	
No. cylinders	4	
Bore x Stroke (mm)	85 x 96	
Gross Engine Power Output	34.3 bhp (25.5 kW)	
BMEP	100 psi (691 kPa)	
Piston Speed	1134 ft/min (5.76 m/s)	
Compression Ratio	18.0 : 1	
Engine Speed	1800 rpm	
Overspeed Limit	2100 rpm	
Oil Capacity	2.25 gallons (8.5 liters)	
Battery	12V 53Ah x 1	

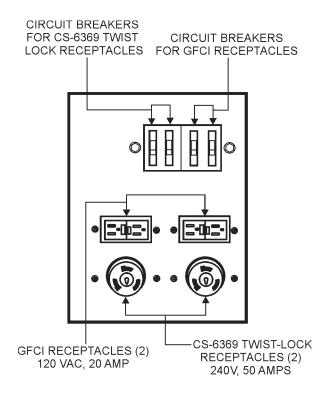
....

Fuel System		
Maximum Fuel Flow (per hour)) 3.7 gallons (14.0 liters)	
Maximum Inlet Restriction (Hg)	striction (Hg) 8.66 in. (220 mm)	
Fuel Tank Capacity	17.0 gallons (65.0 liters)	
Fuel Consumption	gph	lph
At full load	1.66	6.3
At 3/4 load	1.21	4.6
At 1/2 load	0.85	3.2
At 1/4 load	0.58	2.2





Generator Output Panel



Optional Generator Features

- □ Electronic Governor Control (Crystal Sync) maintains frequency to within ±0.25% from no load to full load.
- □ Battery Charger provides fully automatic and self-adjusting charging to the generator's battery system.
- Special Batteries long life batteries provide extra engine cranking power.
- □ Low Coolant Level Shutdown provides protection from critically low coolant levels. Includes control panel warning light.
- □ Jacket Water Heater for easy starting in cold weather climates.
- □ Spring Isolators provides extra vibration protection for standby applications.
- □ **Trailer Mounted Package** highway legal trailer with electric or surge brakes with single axle or tandem axle configuration.

Optional Control Features

- Emergency Stop Switch.
- □ Audible Alarm alerts operator of abnormal conditions.
- □ Automatic Start / Stop Control automatically starts the generator set during a commercial power failure when used in conjunction with a transfer switch.

Optional Fuel Cell Features

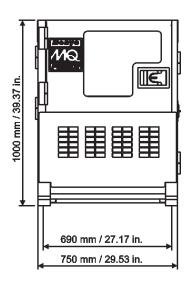
- □ Trailer fuel tank a second fuel cell located in the trailer allows for extended run time.
- □ Sub-base fuel cells (single wall) Additional fuel cell for extended runtime operation.
 - 12 hours of minimum run time.
 - □ 24 hours of minimum run time.
- Sub-base fuel cells (double wall) Additional fuel cell for extended runtime operation. Contains a leak sensor, low fuel level switch, and a secondary containment tank. UL142 listed.
 - □ 12 hours of minimum run time.
 - 24 hours of minimum run time.

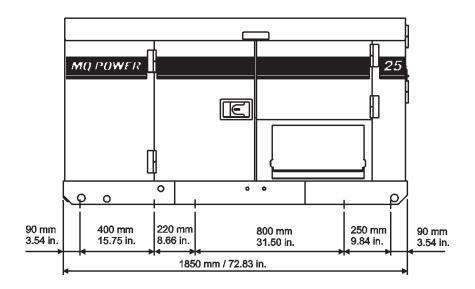
Optional Distribution Devices

- □ Pin & Sleeve Connectors.
- □ AC Output Cable.

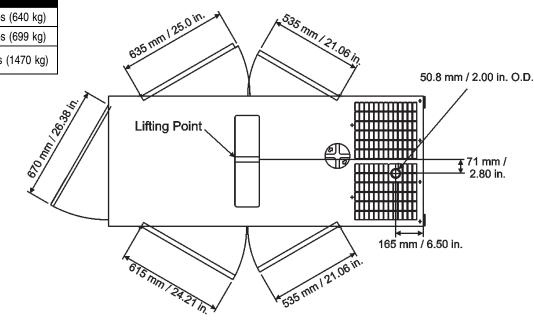


Dimensions





Weight	
Dry Weight	1411 lbs (640 kg)
Wet Weight	1541 lbs (699 kg)
Max. Lifting Point Capacity	3240 lbs (1470 kg)



Units manufactured by Denyo Corp.

Your MQ Power dealer is:



MQ POWER POST OFFICE BOX 6254 **CARSON, CA 90749** 310-537-3700 • 800-883-2551 FAX: 310-632-2656 E-MAIL: mqpower@multiquip.com